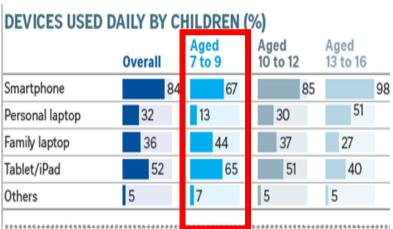


Did you know?

67% of children aged seven to nine in Singapore use smartphones every day, and are active on social media



Source: The Straits Times, 7 Feb 2021

Age when they started using social media

Current age/ Starting age	Overall	Age 7 to 9 years old	Age 10 to 12 years old	Age 13 to 16 years old
3 years old or below	9%	17%	6%	4%
4-6 years old	25%	42%	24%	11%
7-9 years old	39%	41%	46%	31%
10-12 years old	22%	NA	24%	40%
13-16 years old	5%	NA	NA	14%



Parents may not be aware of the online risks

Parents might not be aware, but...

children has chatted with strangers online

children has been exposed to pornographic children has overshared their personal information

Source: MLC-TOUCH Parent Child Poll

Findings, 22 Aug 2023







- Cyber Wellness is about our students being able to navigate the cyber space safely.
- This is done through our curriculum which aims to
 - equip students with the knowledge and skills to harness the power of Information and Communication Technology (ICT) for positive purposes;
 - maintain a positive presence in cyberspace; and
 - be safe and responsible users of ICT.



What will Pri 1 and 2 students learn about Cyber Wellness during CCE (FTGP) lessons?

During CCE(FTGP)* lessons, students will be taught:

- Basic online safety rules
 - Talking to only people you know
- Importance of a balanced lifestyle in exercise, sleep and screen time for health and well-being
- Protecting personal information
 - Understand the risks of disclosing personal information



E.g. Lower Primary Lesson on Staying Safe in the Cyberworld



What will Pri 1 and 2 students learn about Cyber Wellness during CCE (FTGP) lessons?


Cyber Contacts

- Understand that the profiles of strangers that we see online may not be their real identities
- Recognise the dangers of chatting with strangers online
- Parents are strongly encouraged to participate in the "Family Time" activities in the CCE (FTGP) Journal with your children to reinforce the key cyber wellness messages at home



I can...

- share with my family members how I can be safe in the cyberworld.
- remind my family members to follow the safety rules together.



E.g. Family Time in the lesson on Staying Safe in the Cyberworld



What are the school rules on digital device use?

Students are strongly discouraged from bringing smartphones and/or wearing smartwatches* to school.

During School Hours

- Smartphones and smartwatches must be kept in students' school bags before school starts. Students will only be allowed to wear smartwatches if the <u>camera, call and internet</u> functions are <u>disabled</u>.
- Devices are to remain switched off —not on silent or vibration mode -- throughout the day, including during recess, CCA, and all after-school programmes.

After-School Hours

Students can only use devices at <u>Gate 1, 2, and 3</u> after school hours for communication with parents/caregivers at home.



*Students are allowed to wear the POSB Smart Buddy watch as it does not have camera, call or internet functions.






What are the school rules on digital device use?

Consequences for Non-Compliance

- If any of the above rules is broken, the device will be confiscated and returned only to parents.
- Students who keep breaking any of the above rules will not be allowed to bring their devices to school.

Accountability

 Students are responsible for safeguarding their devices. The school will not be liable for loss or damage of these devices.







Helping Your Child

Manage Device Use & Stay Safe Online







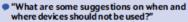
Develop a Family

- A family screen use plan consists of screen use rules, their consequences and screen-free activities that the family can engage in.
- As a family, create your screen use rules by discussing and agreeing on expectations of screen use and the consequences of breaking these rules clearly.

Your screen use rules can include:







- "What should we do if we break our
- Decide as a family what screen-free activities you want to engage in, like going outdoors, playing sports or playing board games together.
 - "What screen-free activities do you think we can do together?"
- Engaging your child in the process of creating screen use rules and inviting them to suggest activities to do together helps increase their ownership of the whole family screen use plan.
 - "What do you think of our screen us erules?"



- Be consistent in role modelling positive screen use behaviours and habits.
- Engage your child in open conversations about their online activities, how to navigate the online space and its associated challenges. For example:
- State observation: "I noticed you have been spending a lot of time on your device."
- Ask open-ended questions: "What do you usually do on your device?"



How can parents help their child develop good digital habits?

• As parents/guardians, you play a significant role in helping your child establish healthy digital habits, and learn to use technology in a positive and meaningful way.

- Here are some ways:
 - Role model good digital habits for your child/ward (e.g. parents/guardians not using devices during mealtimes).
 - Have regular conversations with your child to better understand what they do online, how to stay safe and how to use technology in a responsible manner.
 - **Discuss and develop a timetable with your child to** moderate their time spent on screens.
- For more content to support your parenting in the digital age and more, please scan the QR code at the top right-hand corner to access the Parenting for Wellness Toolbox for Parents.

tion with the Program Lead, Professor Marie Yap from Monach University. Use of the materials from the PIP Program is governed by the terms of the Greative Common







How can parents better support their child's digital habits?

Achieving balanced screen time

- **Screen time** refers to the amount of time spent using devices each day. Having some screen time can be beneficial, such as when your child uses devices to learn and connect with others.
- However, it is important to be aware that spending an excessive amount of time using devices is unhealthy, as it is associated with insufficient good quality sleep, sedentary behaviours, increased obesity, and poorer mental health and well-being.
- Discuss and develop a timetable with your child to moderate their time spent on screens.
- Children aged 7 12 should have **consistent** screen time limits.

Using parental controls to manage device use and stay safe online

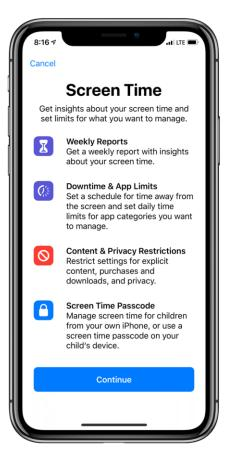
- **Parental controls** refer to a group of settings that put you in control of what your child can see and do on a device or online.
- Such controls can allow you to supervise and monitor your child's online activities and protect them from inappropriate content, online sexual grooming, cyberbullying and other online risks.
- Parental control settings can be used to monitor and limit screen time as agreed with the child.

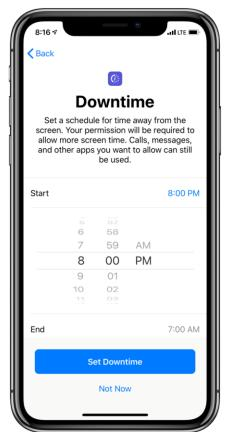
Scan QR code to download the Ministry of Health's Guidance on Screen Use in Children for more information.

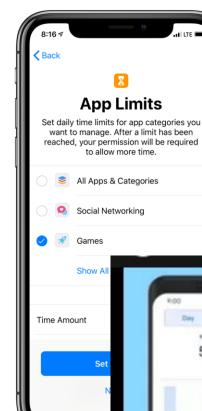






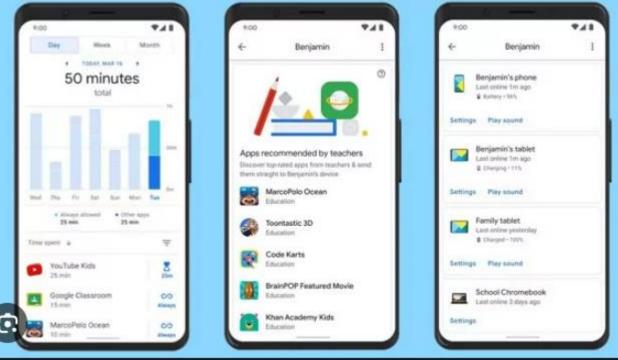








Android Family monitoring



IOS Family monitoring



2023] Top 15 Free Parental Control Apps for Android

How can parents better communicate with their child on digital habits and matters?

Providing a safe space for conversations	 It can be challenging to grapple with uncomfortable feelings and negative thoughts. Children may hesitate to share their true thoughts and feelings with their parents, as they may fear being judged or misunderstood. You can let your child know that it is normal to feel or think the way they do, and that they can feel safe expressing themselves with you.
Role modelling respectful conversations	 When your child learns to engage in respectful conversations, they become a better communicator and friend. Parents are in the best position to role model these skills through daily interactions with your child. Listen to understand, instead of listening in order to give advice and offer solutions.
Have regular and open conversations	 Have regular conversations to better understand what your child does online. Is it school work or are they engaging in recreational activities? For example: State observation: "I noticed you have been spending a lot of time on your device." Ask open-ended questions: "What do you usually do on your device?" Communicate your actions and rationale. Let your child know you care for them and want them to be safe online.

Additional Resources: Parenting for Wellness



For more bite-sized resources (practical tips and strategies) on building strong parent-child relationships, supporting your child's mental well-being and parenting in the digital age, scan the QR code above to download a copy of the **Parenting for Wellness Toolbox for Parents**.

Keep a lookout for the **Parenting for Wellness website** that will be rolled out in 2025 on Parent Hub (hosted by HPB) for personalised access to the full suite of parenting resources!



- 03 Jan 2025, Friday
- 11.30am 1.00pm
- Zhenghua Primary School
 (performance arts studio, blk k, lvl 3)

Our children are growing up in a world brimming with technology. While the digital landscape offers endless opportunities, it's essential to cultivate safe and healthy online habits. This session will equip you with practical strategies to navigate the world of screens alongside your family.

Topics covered:

- Screen time trends in Singapore and the Ministry of Health's (MOH) recommendations.
- Craft a Family Technology Plan that aligns with your values.
- Initiate open and productive conversations about screen time with your children.
- Implement consistent consequences and leverage parental controls for a peace of mind.

Cyber Wellness Workshop organized by our PSG: Fostering Safe and Healthy Digital Habits

